College of Alameda

Budget Presentation

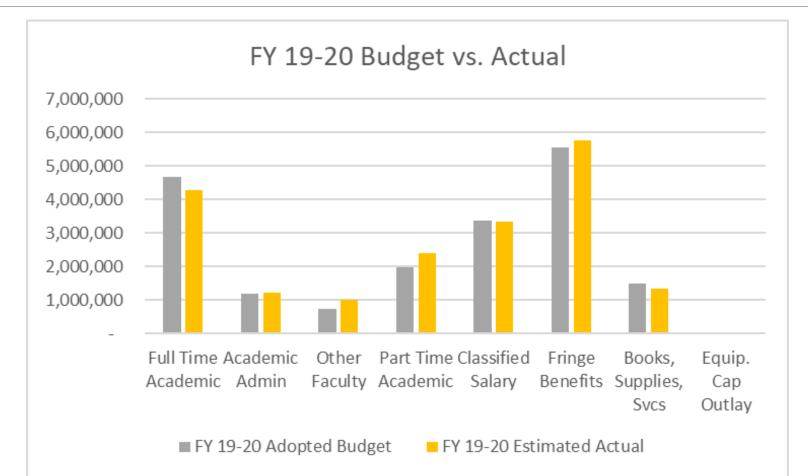
ССНИМ

8-25-2020

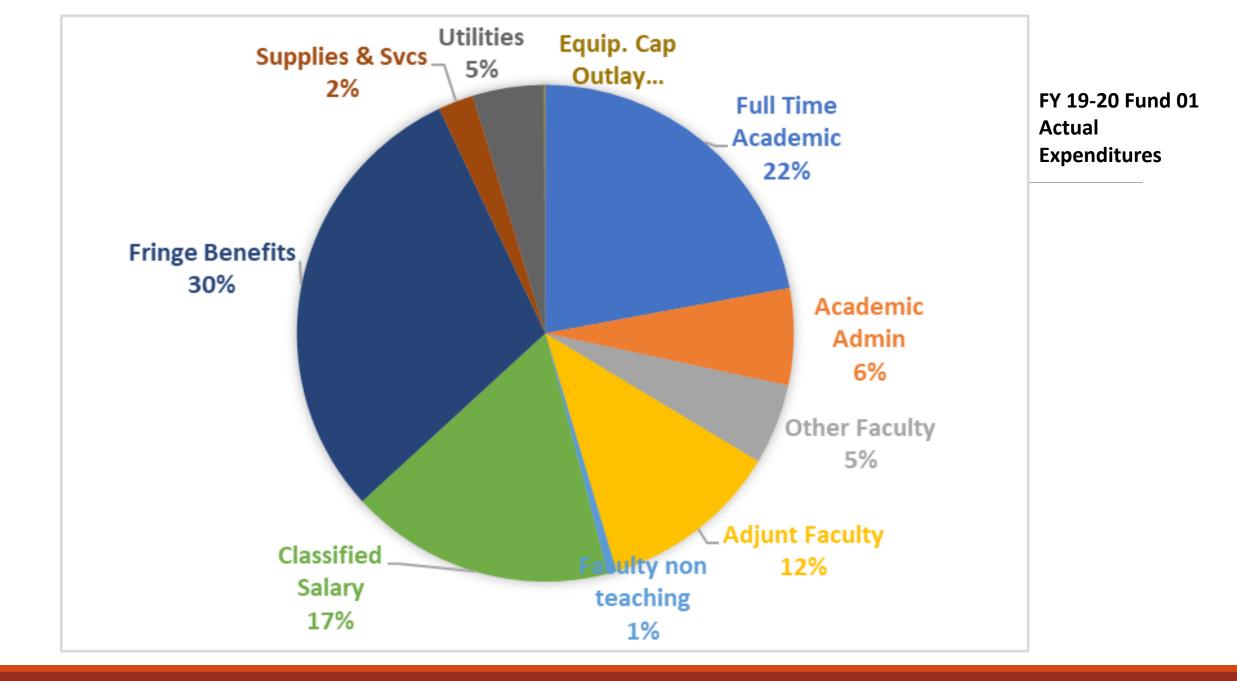
FY2019-20 Budget vs. Actual (Fund 01)

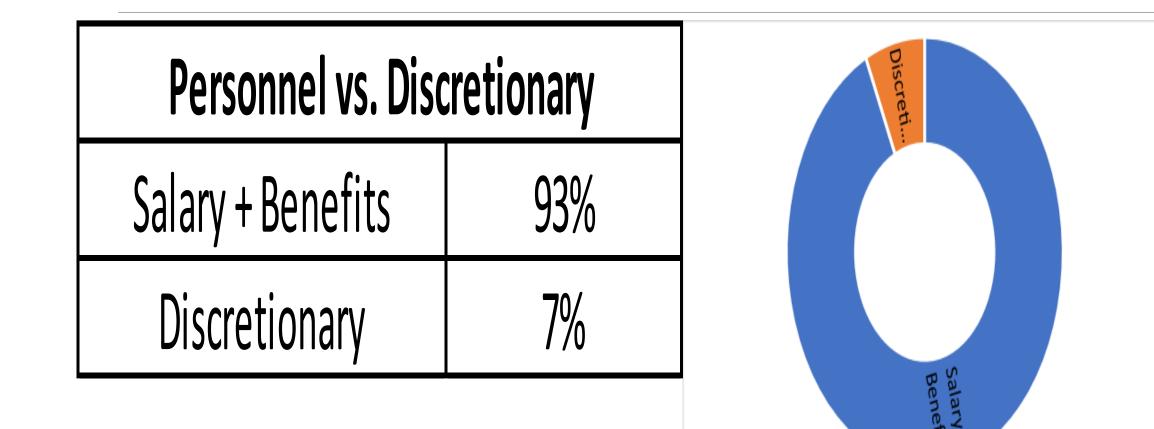
| | | | | % to |
|-----------------------|------------|------------|------------------------|---------|
| | Adopted | Estimated | | Adopted |
| | Budget | Actual | Budget - Actual | Budget |
| Full Time Academic | 4,676,508 | 4,271,307 | 405,201 | 2% |
| Academic Admin | 1,179,288 | 1,219,269 | (39,981) | 0% |
| Other Faculty | 727,015 | 1,015,355 | (288,340) | -2% |
| Part Time Academic | 1,978,001 | 2,387,277 | (409,276) | -2% |
| Classified Salary | 3,366,095 | 3,331,216 | 34,879 | 0% |
| Fringe Benefits | 5,562,568 | 5,763,743 | (201,175) | -1% |
| Books, Supplies, Svcs | 1,494,353 | 1,343,829 | 150,524 | 1% |
| Equip. Cap Outlay | 5,951 | 15,815 | (9,864) | 0% |
| Expense Total | 18,989,779 | 19,347,812 | (358,033) | -2% |

FY2019-20 Budget vs. Actual (Cont.)



| [| | |
|----------------------|------------|------|
| | Estimated | |
| FY 2019-20 Fund 01 | Actual | % |
| Full Time Academic | 4,271,307 | 22% |
| Academic Admin | 1,219,269 | 6% |
| Other Faculty | 1,015,355 | 5% |
| Adjunt Faculty | 2,273,015 | 12% |
| Faculty non teaching | 114,263 | 1% |
| Classified Salary | 3,331,216 | 17% |
| Fringe Benefits | 5,763,743 | 30% |
| Supplies & Svcs | 445,974 | 2% |
| Utilities | 897,855 | 5% |
| Equip. Cap Outlay | 15,815 | 0% |
| Expense Total | 19,347,812 | 100% |





Discretionary Split

| Hourly (IA, Clerical, OT, Student) | 16% |
|------------------------------------|-----|
| Supplies & Svcs | 28% |
| Utilities | 56% |

FY 19-20 and FY 20-21 Comparison

| Fiscal Year | FY 1 | FY 20-21 | |
|-----------------------|------------|------------|------------|
| | Adopted | Estimated | Tentative |
| | Budget | Actual | Budget |
| Full Time Academic | 4,676,508 | 4,271,307 | 4,458,667 |
| Academic Admin | 1,179,288 | 1,219,269 | 1,150,942 |
| Other Faculty | 727,015 | 1,015,355 | 945,095 |
| Part Time Academic | 1,978,001 | 2,387,277 | 1,543,329 |
| Classified Salary | 3,366,095 | 3,331,216 | 3,235,876 |
| Fringe Benefits | 5,562,568 | 5,763,743 | 5,650,106 |
| Books, Supplies, Svcs | 1,494,353 | 1,343,829 | 1,460,646 |
| Equip. Cap Outlay | 5,951 | 15,815 | 4,500 |
| Expense Total | 18,989,779 | 19,347,812 | 18,449,161 |

Questions & Answers