# College of Alameda

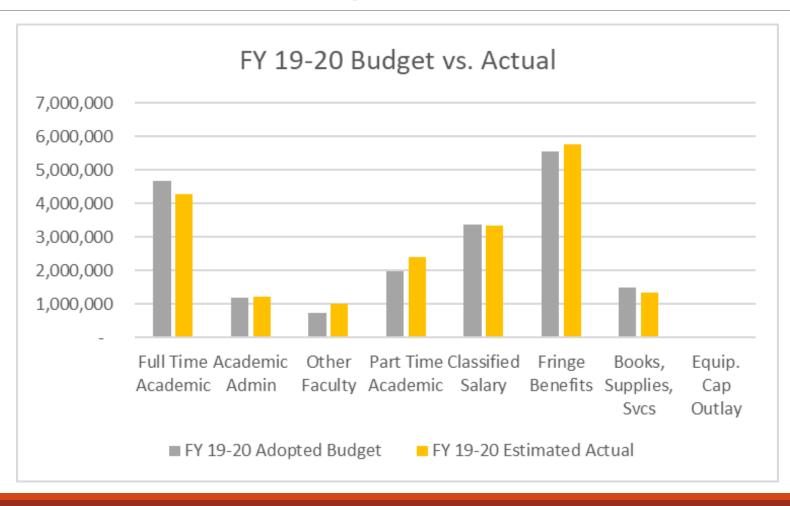
# Budget Presentation

CCHUM 8-25-2020

## FY2019-20 Budget vs. Actual (Fund 01)

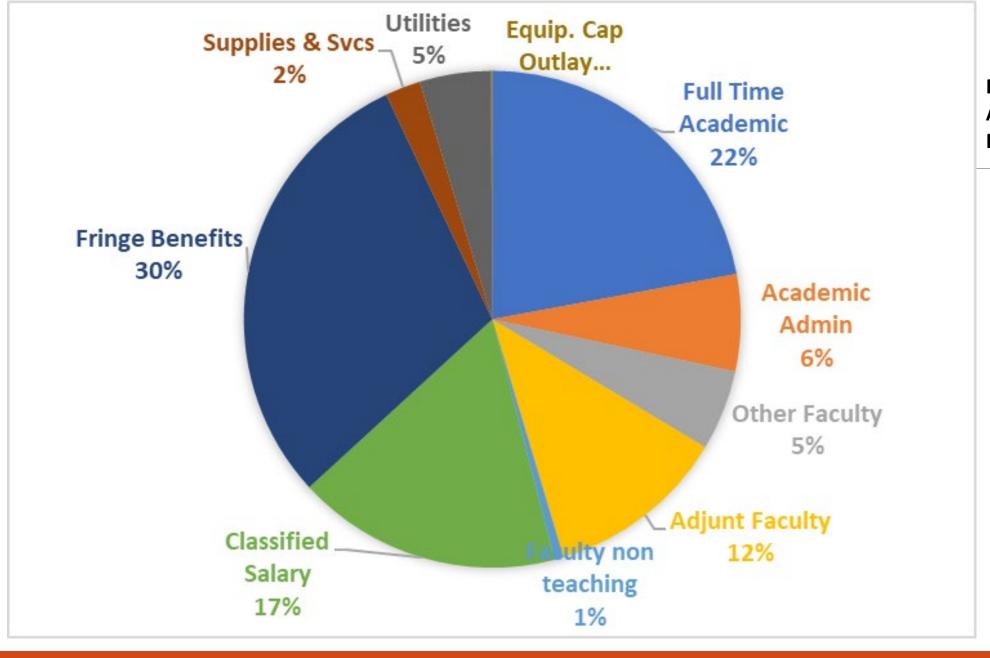
				% to
	Adopted	Estimated		Adopted
	Budget	Actual	Budget - Actual	Budget
Full Time Academic	4,676,508	4,271,307	405,201	2%
Academic Admin	1,179,288	1,219,269	(39,981)	0%
Other Faculty	727,015	1,015,355	(288,340)	-2%
Part Time Academic	1,978,001	2,387,277	(409,276)	-2%
Classified Salary	3,366,095	3,331,216	34,879	0%
Fringe Benefits	5,562,568	5,763,743	(201,175)	-1%
Books, Supplies, Svcs	1,494,353	1,343,829	150,524	1%
<b>Equip. Cap Outlay</b>	5,951	15,815	(9,864)	0%
Expense Total	18,989,779	19,347,812	(358,033)	-2%

### FY2019-20 Budget vs. Actual (Cont.)





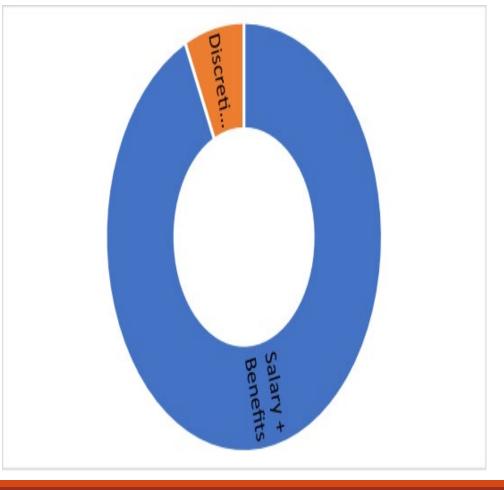
	Estimated		
FY 2019-20 Fund 01	Actual	%	
Full Time Academic	4,271,307	22%	
Academic Admin	1,219,269	6%	
Other Faculty	1,015,355	5%	
Adjunt Faculty	2,273,015	12%	
Faculty non teaching	114,263	1%	
Classified Salary	3,331,216	17%	
Fringe Benefits	5,763,743	30%	
Supplies & Svcs	445,974	2%	
Utilities	897,855	5%	
<b>Equip. Cap Outlay</b>	15,815	0%	
<b>Expense Total</b>	19,347,812	100%	



FY 19-20 Fund 01 Actual Expenditures



Personnel vs. Discretionary		
Salary + Benefits	93%	
Discretionary	7%	



# Personnel Cost Split

Academic	53%
Classified	17%
Benefits	30%

# Discretionary Split

Hourly (IA, Clerical, OT, Student)	16%
Supplies & Svcs	28%
Utilities	56%

### FY 19-20 and FY 20-21 Comparison

Fiscal Year	FY 19-20		FY 20-21
	Adopted	Estimated	Tentative
	Budget	Actual	Budget
Full Time Academic	4,676,508	4,271,307	4,458,667
Academic Admin	1,179,288	1,219,269	1,150,942
Other Faculty	727,015	1,015,355	945,095
Part Time Academic	1,978,001	2,387,277	1,543,329
Classified Salary	3,366,095	3,331,216	3,235,876
Fringe Benefits	5,562,568	5,763,743	5,650,106
Books, Supplies, Svcs	1,494,353	1,343,829	1,460,646
<b>Equip. Cap Outlay</b>	5,951	15,815	4,500
<b>Expense Total</b>	18,989,779	19,347,812	18,449,161

#### Questions & Answers